

## Monthly Data Dec. 2017 Tundra Sustainable Frontier Fund A, SEK



### ABOUT THE FUND

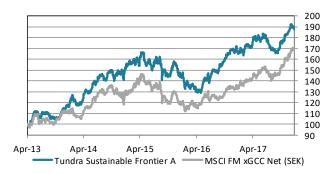
Tundra Sustainable Frontier Fund focuses on the next generation of emerging markets such as Vietnam, Bangladesh, Sri Lanka, Pakistan, Egypt and Nigeria. Featuring strong population growth, rapid urbanisation, investments in infrastructure, growing middle classes and stabilising political environments, a vast majority of international investors are yet to discover these markets.

The fund is managed according to Tundra's active stock picking philosophy and backed by local research offices in Asia. Investments are based on an ESG approach where each investment has to comply with the UN Global Compact with regards to human rights, labour rights, corporate governance and environmental impacts. The fund is

registered in Sweden and is fully UCITS compliant. Read more about latest developments here.

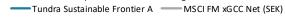
Return	NAV (SEK)	1 month	YTD	1 year	3 year	Inception
Tundra Sustainable Frontier A	188.41	-0.4%	14.1%	14.1%	24.0%	88.4%
Benchmark	6758.54	2.3%	25.8%	25.8%	29.2%	67.7%

## The fund vs benchmark (since inception)



## The fund vs benchmark (YTD)





### Fund monthly performance

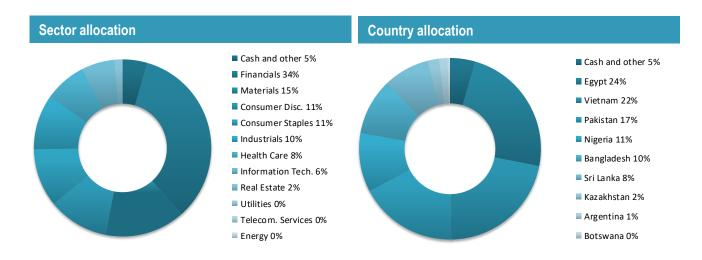
_	Jan	Feb	Mar	Apr	May	Jun	Jul	Aug	Sep	Oct	Nov	Dec	YTD
2013				3.0%	8.7%	-4.4%	3.8%	-4.0%	-1.7%	3.1%	5.3%	2.3%	16.2%
2014	5.5%	-4.0%	5.0%	5.2%	6.0%	1.5%	4.2%	-1.6%	4.1%	-1.1%	-0.3%	2.5%	29.8%
2015	3.2%	0.7%	0.5%	0.9%	-0.1%	-3.6%	2.0%	-3.5%	-4.2%	5.5%	-0.4%	-4.8%	-4.2%
2016	-3.7%	-2.9%	-3.8%	0.1%	8.5%	1.9%	3.7%	4.1%	2.4%	3.7%	1.5%	-1.3%	14.3%
2017	-0.9%	5.3%	1.9%	1.3%	0.7%	-1.3%	-4.4%	-1.0%	5.6%	2.9%	4.1%	-0.4%	14.1%

#### Source: Bloomberg, MSCI, Tundra Fonder

Capital invested in a fund may either increase or decrease in value and it is not certain that you will be able to recover all of your investment. Historical return is no guarantee of future return. The value of invested capital may vary substantially due to the composition of the fund and the investment process used by the fund manager. The Full Prospectus, KIID etc. are available on our homepage. You can also contact us to receive the documents free of charge. See full disclaimer on www.tundrafonder.se.



# Monthly Data Dec. 2017 Tundra Sustainable Frontier Fund A, SEK



						Return 1M
Largest holdings	Portfolio weight	Country	P/E 17	P/E 18E	Yield	(SEK)
GB Auto	5.7%	Egypt	-	24.7	-	10.8%
Hoa Phat Group JSC	4.7%	Vietnam	9.5	8.7	3.2%	11.2%
Brac Bank Ltd	4.6%	Bangladesh	18.5	14.8	0.9%	-4.2%
Zenith Bank Plc	4.0%	Nigeria	5.4	5.2	9.3%	0.3%
Commercial Intl Bank	3.9%	Egypt	12.6	10.5	1.6%	1.0%
FPT Corp	3.7%	Vietnam	12.3	13.0	3.5%	-4.4%
Elswedy Electric Co	3.1%	Egypt	6.3	7.8	6.6%	8.5%
United Bank For Africa Plc	3.1%	Nigeria	4.7	4.4	7.5%	0.5%
Lien Viet Post Bank JSC	3.1%	Vietnam	-	-	-	-5.9%
Square Phar Ord	3.0%	Bangladesh	20.9	18.1	2.0%	-3.0%

Best performers in Dec.	Return (SEK)	Worst performers in Dec.	Return (SEK)
TPL Properties Ltd	16.4%	Ferozsons Laboratories	-26.1%
Egyptian Intl Pharma	13.7%	Avanceon Ltd	-18.5%
Hoa Phat Group JSC	11.2%	Pak Elektron Ltd	-17.0%
Obour Land For Food	10.9%	Suez Cement Co	-16.7%
GB Auto	10.8%	Hum Network Ltd	-16.3%

Facts		Risks and costs*	
Inception date	2013-04-02	Active risk (Tracking erro	or) 8.2%
Inception price	100.0	Active share	89.5%
Pricing	Daily	Standard deviation	11.1%
Manager	Tundra Fonder AB	Standard deviation, ber	ichmark 9.1%
Benchmark index	MSCI FM xGCC Net (SEK)	Beta	0.83
Bank account	SEB 5851-1078355	Information ratio	-0.57
ISIN	SE0004211282	Holdings	68
PPM	861229	Risk level	5 of 7 (refer to KIID for more info)
Bloomberg	TUNDFRO SS	Management fee/year	2.5%
Share classes currencies	SEK, USD, EUR, NOK	AuM	1086.1 MSEK
Dividend	No dividend		

\* Risk indicators are based on monthly rolling 24 months of return data.

Source: Bloomberg, MSCI, Tundra Fonder

Deturn 4M

Capital invested in a fund may either increase or decrease in value and it is not certain that you will be able to recover all of your investment. Historical return is no guarantee of future return. The value of invested capital may vary substantially due to the composition of the fund and the investment process used by the fund manager. The Full Prospectus, KIID etc. are available on our homepage. You can also contact us to receive the documents free of charge. See full disclaimer on <u>www.tundrafonder.se</u>.