


# Monthly Data Dec. 2017 **Tundra Pakistan Fund C. EUR**



### ABOUT THE FUND

Tundra Pakistan Fund is a Pakistan specific equity fund. It is trying to capture Pakistan's future economic growth, the world's 6th most populous country, home to almost 200m people. Launched in October 2011, the fund has been one of the world's best performing equity funds. Pakistan's international media image has been that of a hotbed of terrorism and instability. Tundra, however, has found a young, skilled, fast-growing population, and some of the most exciting and cheap companies we have encountered during our years in emerging and frontier markets. Almost 600 companies are listed on the Pakistan Stock Exchange. The Pakistani equity market is one of the best performing market globally over the past 20 years but valuations are still among the lowest. The fund is managed according to Tundra's active stock picking philosophy. Investments are based on an ESG approach. Each investment must comply with the UN Global Compact with respect to human rights, labour rights, corporate governance and environmental impacts. The fund is registered in Sweden and is fully UCITS compliant. Read more about latest developments here.

Return*	NAV (EUR)	1 month	YTD	1 year	3 year	Inception	
Tundra Pakistan (EUR)	25.27	-6.3%	-36.8%	-36.8%	-12.4%	130.6%	
Benchmark	597.11	-0.9%	-33.8%	-33.8%	-7.7%	87.1%	
* Fund returns calculated on SEK class converted to ELIR in order to provide the longest possible data set							

# The fund vs benchmark (since inception)



The fund vs benchmark (YTD)



#### Fund monthly performance

	<b></b>												
	Jan	Feb	Mar	Apr	May	Jun	Jul	Aug	Sep	Oct	Nov	Dec	YTD
2011										-5.0%	-2.1%	-3.7%	-10.3%
2012	7.3%	6.3%	6.3%	3.7%	1.0%	-4.9%	9.2%	2.0%	-3.2%	3.2%	3.6%	-1.5%	37.2%
2013	-0.8%	10.5%	0.0%	4.7%	12.8%	-3.6%	10.4%	-9.9%	-3.2%	0.4%	7.6%	7.7%	40.0%
2014	10.6%	-5.3%	12.5%	3.1%	6.1%	-0.6%	2.5%	-7.3%	8.6%	2.6%	5.3%	6.0%	51.3%
2015	13.3%	-3.6%	-7.1%	5.8%	-1.3%	2.8%	4.4%	-4.1%	-6.7%	5.8%	-1.2%	-1.1%	5.4%
2016	-3.6%	-2.9%	0.2%	2.9%	3.9%	3.7%	4.4%	3.1%	1.4%	0.4%	7.8%	8.2%	32.8%
2017	-1.6%	0.5%	-1.4%	1.1%	-1.5%	-8.5%	-5.0%	-11.0%	0.3%	-8.8%	-1.8%	-6.3%	-36.8%

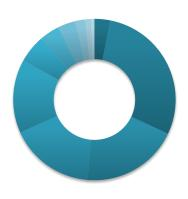
Source: Bloomberg, MSCI, Tundra Fonder

Capital invested in a fund may either increase or decrease in value and it is not certain that you will be able to recover all of your investment. Historical return is no guarantee of future return. The value of invested capital may vary substantially due to the composition of the fund and the investment process used by the fund manager. The Full Prospectus, KIID etc. are available on our homepage. You can also contact us to receive the documents free of charge. See full disclaimer on www.tundrafonder.se.



# Monthly Data Dec. 2017 Tundra Pakistan Fund C, EUR

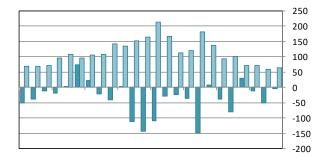
## Sector allocation



### Cash and other 3%

- Materials 29%
- Financials 19%
- Consumer Disc. 17%
- Consumer Staples 15%
- Utilities 6%
- Information Tech. 4%
- Health Care 3%
- Real Estate 2%
- Industrials 1%
- Energy 1%
- Telecom. Services 0%

## Foreign flows & daily turnover



Jan-16 Apr-16 Jul-16 Oct-16 Jan-17 Apr-17 Jul-17 Oct-17 Net foreign portfolio inflow, Pakistan (USDm) Avg daily traded value, Pakistan (USDm)

					Return 1M
Portfolio weight	Country	P/E 17	P/E 18E	Yield	(EUR)
9.0%	Pakistan	-	-	0.0%	0.0%
7.5%	Pakistan	11.8	11.9	3.0%	-1.3%
7.3%	Pakistan	-	-	0.0%	0.0%
4.0%	Pakistan	13.2	11.8	3.0%	-3.2%
3.7%	Pakistan	11.7	9.7	3.1%	-0.1%
3.6%	Pakistan	24.3	6.9	3.9%	-3.3%
3.4%	Pakistan	11.1	8.6	1.7%	-4.8%
3.2%	Pakistan	7.0	6.5	5.5%	-6.1%
2.9%	Pakistan	10.2	10.0	7.4%	-2.0%
2.9%	Pakistan	14.1	11.5	8.8%	-1.2%
	9.0% 7.5% 7.3% 4.0% 3.7% 3.6% 3.4% 3.2% 2.9%	9.0% Pakistan 7.5% Pakistan 7.3% Pakistan 4.0% Pakistan 3.7% Pakistan 3.6% Pakistan 3.4% Pakistan 3.2% Pakistan 2.9% Pakistan	9.0% Pakistan -   7.5% Pakistan 11.8   7.3% Pakistan -   4.0% Pakistan 13.2   3.7% Pakistan 11.7   3.6% Pakistan 24.3   3.4% Pakistan 11.1   3.2% Pakistan 7.0   2.9% Pakistan 10.2	9.0% Pakistan - -   7.5% Pakistan 11.8 11.9   7.3% Pakistan - -   4.0% Pakistan 13.2 11.8   3.7% Pakistan 11.7 9.7   3.6% Pakistan 24.3 6.9   3.4% Pakistan 11.1 8.6   3.2% Pakistan 7.0 6.5   2.9% Pakistan 10.2 10.0	9.0% Pakistan - - 0.0%   7.5% Pakistan 11.8 11.9 3.0%   7.3% Pakistan 11.8 11.9 3.0%   7.3% Pakistan - 0.0%   4.0% Pakistan 13.2 11.8 3.0%   3.7% Pakistan 11.7 9.7 3.1%   3.6% Pakistan 24.3 6.9 3.9%   3.4% Pakistan 11.1 8.6 1.7%   3.2% Pakistan 7.0 6.5 5.5%   2.9% Pakistan 10.2 10.0 7.4%

Best performers in Dec.	Return (EUR)	Worst performers in Dec.	Return (EUR)
TPL Properties Ltd	17.9%	Ferozsons Laboratories	-25.2%
Shifa Intl Hospitals	13.2%	Pak Elektron Ltd	-16.0%
Shezan International Ltd	3.3%	Hum Network Ltd	-15.3%
Kohinoor Textile Mills Ltd	1.6%	Century Paper & Board Mills	-15.0%
United Bank Ltd	1.0%	Attock Petroleum Ord	-14.9%

Facts		Risks and costs*	
Inception date	2011-10-14	Active risk (Tracking error)	10.0%
Pricing	Daily	Active share	67.5%
Manager	Tundra Fonder AB	Standard deviation	16.7%
Benchmark index	MSCI Pakistan Net (EUR)	Standard deviation, benchmark	20.9%
ISIN	SE0005222254	Beta	0.70
Bloomberg	TUNDPAC SS	Information ratio	-0.64
IBAN (SEK class)	SE475000000058648200628	Holdings	43
BIC	ESSESESS	Risk level 6 of 7 (refer to KIID	for more info)
Custodian	SEB	Management fee/year (all inclusive **)	2.5%
Share classes currencies	SEK, USD, EUR	AuM	46.8 MEUR
Dividend	No dividend		

\* Risk indicators are based on monthly rolling 24 months of return data. \*\* The management fee includes variable custody fees, audit, legal and marketing expenses.

Source: Bloomberg, MSCI, Tundra Fonder

Capital invested in a fund may either increase or decrease in value and it is not certain that you will be able to recover all of your investment. Historical return is no guarantee of future return. The value of invested capital may vary substantially due to the composition of the fund and the investment process used by the fund manager. The Full Prospectus, KIID etc. are available on our homepage. You can also contact us to receive the documents free of charge. See full disclaimer on <u>www.tundrafonder.se</u>.