

Monthly Data November 2017 Tundra Vietnam Fund A, SEK

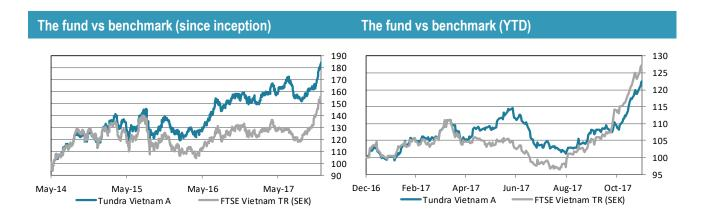


ABOUT THE FUND

Vietnam is one of the fastest growing economies in South East Asia. Following the economic and political reforms under the Doi Moi Policy, launched in 1986, rapid economic growth and development transformed Vietnam from one of the world's poorest nations to a lower middle-income country. With a population of almost 100m and a high literacy rate, the country offers an attractive labour market. Vietnam has successfully attracted a large amount of Foreign Direct Investment (FDI) and has turned into a key manufacturing hub of mobile phones and other electronic products.

The fund is managed according to Tundra's active stock picking philosophy and backed by a research office in Ho Chi Minh. Investments are based on an ESG approach where each investment has to comply with the UN Global Compact with regards to human rights, labour rights, corporate governance and environmental impacts. The fund is registered in Sweden and is fully UCITS compliant. Read more about latest developments here.

Return	NAV (SEK)	1 month	YTD	1 year	3 year	Inception
Tundra Vietnam A	184.43	12.7%	22.5%	18.2%	52.8%	84.4%
Benchmark	2842.70	11.5%	26.3%	20.5%	28.2%	54.9%



Fund monthly performance

_	Jan	Feb	Mar	Apr	May	Jun	Jul	Aug	Sep	Oct	Nov	Dec	YTD
2014					7.3%	0.5%	6.0%	8.6%	-1.4%	2.5%	-3.8%	-2.5%	17.6%
2015	11.2%	3.1%	-2.7%	2.6%	-2.9%	0.2%	8.1%	-10.3%	-1.2%	9.0%	-3.8%	-3.2%	8.3%
2016	-1.1%	1.0%	-3.2%	3.1%	6.9%	7.3%	2.6%	2.0%	3.0%	0.0%	-0.6%	-3.6%	18.1%
2017	0.3%	4.5%	3.2%	-2.8%	2.9%	2.6%	-6.5%	-1.6%	5.9%	0.5%	12.7%		22.5%

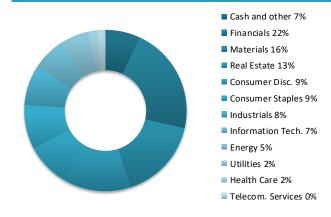
Source: Bloomberg, MSCI, Tundra Fonder

Capital invested in a fund may either increase or decrease in value and it is not certain that you will be able to recover all of your investment. Historical return is no guarantee of future return. The value of invested capital may vary substantially due to the composition of the fund and the investment process used by the fund manager. The Full Prospectus, KIID etc. are available on our homepage. You can also contact us to receive the documents free of charge. See full disclaimer on www.tundrafonder.se.

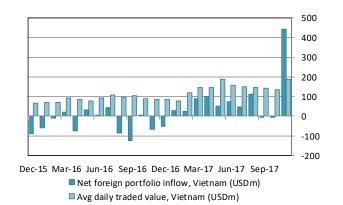


Monthly Data November 2017 Tundra Vietnam Fund A, SEK

Sector allocation



Foreign flows & daily turnover



						Return 1M
Largest holdings	Portfolio weight	Country	P/E 16	P/E 17E	Yield	(SEK)
Hoa Phat Group JSC	7.3%	Vietnam	9.7	8.4	3.6%	11.3%
FPT Corp	6.8%	Vietnam	14.4	12.7	3.6%	15.9%
Masan Group Corp	6.4%	Vietnam	29.3	29.1	-	12.8%
Vingroup JSC	6.2%	Vietnam	56.6	66.8	-	27.3%
Bank For Foreign Trade JSC	6.2%	Vietnam	29.1	24.2	1.7%	17.1%
Saigon Securities Inc	4.4%	Vietnam	16.2	15.2	-	19.0%
Hoa Sen Group	3.9%	Vietnam	6.1	5.2	4.9%	2.8%
Lien Viet Post Bank JSC	3.7%	Vietnam	-	-	-	10.5%
Kinh Bac City Dev.	3.1%	Vietnam	7.6	8.4	-	7.4%
Vietnam JS Commercial Bank	2.8%	Vietnam	17.2	14.5	2.9%	29.6%

Best performers in November	Return (SEK)	Worst performers in November	Return (SEK)
Vietnam JS Commercial Bank	29.6%	Petrolimex	-16.4%
Vingroup JSC	27.3%	Agriculture Printing & Packaging	-2.8%
Ha Tien 1 Cement JSC	26.9%	Thanh Cong Textile Garment JSC	-2.1%
Petrovietnam Drilling & Wells	25.8%	Vietnam Electric Cable Corp	0.2%

Facts		Risks and costs	
Inception date	2014-05-06	Active risk (Tracking erro	or) 8.2%
Inception price	100.0	Active share **	64.4%
Pricing	Daily	Standard deviation	14.3%
Manager	Tundra Fonder AB	Standard deviation, ber	nchmark 14.1%
Benchmark index	FTSE Vietnam TR (SEK)	Beta	0.84
Bank account	SEB 5851-11 03805	Information ratio	0.46
ISIN	SE0005797099	Holdings	44
PPM	762823	Risklevel	5 of 7 (refer to KIID for more info)
Bloomberg	TUNDVIE SS	Management fee/year	2.5%
Share classes currencies	SEK, USD, EUR	Dividend	No dividend
AuM	581.3 MSEK		

^{*} Risk indicators are based on monthly rolling 24 months of return data. ** Based on available index proxy.

Source: Bloomberg, MSCI, Tundra Fonder

Capital invested in a fund may either increase or decrease in value and it is not certain that you will be able to recover all of your investment. Historical return is no guarantee of future return. The value of invested capital may vary substantially due to the composition of the fund and the investment process used by the fund manager. The Full Prospectus, KIID etc. are available on our homepage. You can also contact us to receive the documents free of charge. See full disclaimer on www.tundrafonder.se.