# MONTHLY LETTER JANUARY 2016



Capital invested in a fund may either increase or decrease in value and it is not certain that you will be able to recover all of your investment. Historical return is no guarantee of future return. The state of the origin of the Fund is Sweden. This document may only be distributed in or from Switzerland to qualified investors within the meaning of Art. 10 Para. 3,3bis and 3ter CISA. The representative in Switzerland is ACOLIN Fund Service AG, Stadelhoferstrasse 18, CH-8001 Zurich, whilst the Paying Agent is Bank Vontobel Ltd, Gotthardstrasse 43, CH-8022 Zurich. The Basic documents of the fund as well as the annual report may be obtained free of charge at the registered office of the Swiss Representative.



Return (EUR)		1 month YTD 1 year	Inception
Tundra Frontier O	opportunities	-5.0% -5.0% -10.3%	24.6%
Benchmark (MSC	CI FM xGCC Net (EUR))	-4.4% -4.4% -9.9%	4.0%
Facts		Risk and costs*	
Inception date	2013-04-02	Active risk (Tracking error)	6.6%
Pricing	Daily	Standard deviation	11.9%
Manager	Tundra Fonder AB	Standard deviation, benchmark	12.3%
Benchmark index	MSCI FM xGCC Net (EUR)	Beta	0.83
ISIN	SE0006 789 897	Information ratio	0.54
IBAN	SE445000000058648209218	Risk level 7 of 7 (refer to KIID for	more info)
BIC	ESSESESS	Management fee/year (all inclusive)**	2.5%
Custodian	SEB	AuM 3	5.6 MEUR
Auditor	PWC		
* Risk indicators are ba	sed on monthly rolling 24 months of return data.		

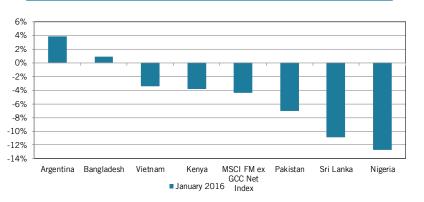
\*\* The management fee includes variable custody fees, audit, legal and marketing expenses.

Best performers in January Worst performers in January

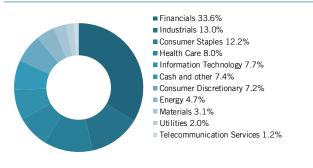
Dest performers in January		worst performers in January	
	Return (EUR)		Return (EUR)
Nishat Chunian	16.0%	Cresud Sa	-22.4%
Netsol Technolog	15.1%	Fbn Holdings Plc	-22.2%
Pak Elektron	8.3%	Diamond Bank	-21.6%
Bim Son Cement .	7.9%	Tpl Trakker Ltd	-21.2%
Vingroup Jsc	5.2%	Tokyo Cement Co	-18.6%
Five largest holdings			

						Return 1
Holding	Portfolio weight	Country	P/E 15E	P/E 16E	Yield	month (EUR)
Active Fine Chem	6.0%	Banglad.	-	-	-	-0.4%
Zenith Bank Plc	5.9%	Nigeria	3.9	3.8	13.0%	-9.6%
Brac Bank Ltd	4.4%	Banglad.	-	-	3.3%	-3.3%
Fpt Corp	4.4%	Vietnam	10.2	8.3	4.3%	-2.3%
International Bran	4.1%	Pakistan	-	-	-	-
Source: Bloomberg, Tundra Fonder						

## Major frontier markets (EUR, total return)



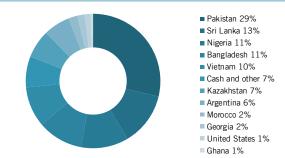
## **Tundra Frontier Opportunities: Sector allocation**



### **Fund Objective**

The Fund intends to give financial exposure to economic development in emerging markets and frontier markets through equities. The Fund Management Company particularly focuses on those markets that have large population and low GDP. Therefore countries which are part of the MSCI Frontier Markets index (such as for example Kuwait) but that have an important weight are less likely to be considered for an investment. The Benchmark of the Fund is MSCI Frontier Markets ex GCC Index. At least 80 percent of the net asset value of the fund must be invested in equities and equity-related transferable securities issued by companies that have their registered office in emerging markets and/or frontier markets, or that conduct their principal operating activities in emerging markets and/or frontier markets. Up to 20 percent of the net asset value of the fund may be invested in eauities and equity-related transferable securities issued bv companies that are classified by MSCI as Developed Markets. Notwithstanding the above restrictions, the fund may always hold the cash and cash equivalents necessary to conduct management of the fund, but to a maximum of 20 percent of the net asset value of the fund. Given the risk profile of the fund the Fund Management Company wishes particularly to emphasize the importance of investing only capital that can be tied up for a very long period in this fund.

#### Tundra Frontier Opportunities: Country allocation



Fund return is for time periods starting prior to June 12th 2013 based on the A share class in SEK converted to EUR using Bloomberg currency data in order to provide maximum performance history. The value of money invested in a fund can increase or decrease and there is no guarantee that all of your invested capital can be redeemed. Past performance is no guarantee for future returns. The value of invested capital may vary substantially due to the composition of the fund and the investment process used by the fund manager. The Full Prospectus, KIID etc. are available on our homepage (www.tundrafonder.se). You can also contact us to receive the documents free of charge.



## **Monthly Market Comment**

MSCI Frontier Markets xGCC Index Net (EUR) fell 4.4% in January, compared with MSCI Emerging Markets Net (EUR), which fell 5.5%. The dollar strengthened slightly more than 2% against the Swedish krona, which saved another wise weak month somewhat. Commodity-exporting countries fell sharply during the month. Nigeria lost 13% and Kazakhstan fell 10% (EUR). Argentina (+4%) and Bangladesh (+1%) managed to buck the global trend. Continued concerns about weak commodity prices, primarily oil, characterized the market during the first half of January. The price of oil (measured in Arab Light) fell from USD 31/bbl to nearly USD 22 on Jan. 21 after which the price bounced back to USD 30/barrel. The discussions in the market now center around portfolio flows. Rumors of upcoming large outflows from sovereign wealth funds are used as arguments for why seemingly cheap markets can become even cheaper. Few participants put any emphasis on the fact that the substantial fall in commodity prices represents a strong economic stimulus to most frontier markets (outside the Middle East), most of which are net importers of commodities and several of which currently are carrying out major infrastructure investments.

#### **Monthly Fund Comment**

The fund dropped 5.0% in January, which was lower than the benchmark index, which dropped 4.4%. The underweight in Argentina was the single most important reason for the relatively weak performance. while the fund's overweight in Bangladesh as well as the underweight in Nigeria mitigated the drop slightly. Good stock picking in Pakistan also contributed positively. Textile manufacturer Nishat Chunian (just below 3% of the Fund) rose 16% after the government announced a stimulus program for the textile sector. The IT company Netsol (2% of the fund) continued up another 15% in the wake of the large software contract the company won in December. Negative contribution from stock selection was obtained mainly from Nigeria and Kazakhstan. Nigerian United Bank of Africa (more than 3% of the fund) fell 14% during the month in a weak market. Sri Lankan cement manufacturer Tokyo Cement fell 19% in a weak market. During the month the fund decreased its exposure in Brac Bank (Bangladesh) as well as Vinamilk and HSG (Vinamilk). The fund made its first investment in the Pakistani insurance sector during the month.

#### Tundra Frontier Opportunities vs index (since inception)





Tundra Frontier Opportunities vs index (year-to-date)

### Tundra Frontier Opportunities Fund – Monthly return (EUR)

Source: Bloombers

Year	Jan	Feb	Mar	Apr	Мау	Jun	Jul	Aug	Sep	Oct	Nov	Dec	YTD
2013				0.4%	7.8%	-5.8%	4.8%	-4.5%	-0.5%	1.4%	3.9%	2.2%	9.1%
2014	6.4%	-4.5%	4.0%	3.8%	5.5%	0.6%	3.5%	-0.9%	4.7%	-2.5%	-0.3%	0.7%	22.5%
2015	4.3%	0.5%	1.3%	0.6%	0.2%	-2.4%	-0.7%	-4.2%	-2.9%	5.5%	1.7%	-4.9%	-1.5%
2016	-5.0%												-5.0%

Source: Bloomberg

Fund return is for time periods starting prior to June 12th 2013 based on the A share class in SEK converted to EUR using Bloomberg currency data in order to provide maximum performance history. The value of money invested in a fund can increase or decrease and there is no guarantee that all of your invested capital can be redeemed. Past performance is no guarantee for future returns. The value of invested capital may vary substantially due to the composition of the fund and the investment process used by the fund manager. The Full Prospectus, KIID etc. are available on our homepage (www.tundrafonder.se). You can also contact us to receive the documents free of charge.



#### Important: Please read this information/disclaimer

This publication is issued by Tundra Fonder AB ("Tundra"). The information – assumptions, opinions, valuations, recommendations etc – presented in this publication have been compiled by Tundra. The publication is based on generally available information from sources that Tundra believes to be reliable. However, Tundra cannot guarantee the accuracy of this information. This publication – as well as all or parts of its content – may not be duplicated or distributed under any circumstances without the written permission of Tundra.

#### Use of information

This publication is intended exclusively for the use of Tundra's clients in Sweden and is thus not intended for any individual or company in the USA, Canada, Japan or Australia, or in any other country where the publication or availability of the material is prohibited or restricted in any way.

The Fund or the Fund Company Tundra Fonder is not registered under the United States Securities Act of 1933, the United States Investment Company Act of 1940, or any other applicable law of the United States. Therefore fund units may not be offered, sold or in any other way distributed to physical or legal persons in the United States of America. It is the responsibility of individuals or entities acquainting themselves with this publication to inform themselves of and comply with these regulations. A legal entity may be prevented from investing in Tundra's fund by law or internal regulations. Foreign law may prevent investments to be made from outside of Sweden. Tundra will not verify that investments from outside of Sweden are made in accordance with foreign law and Tundra will not accept responsibility for any such investments. It is the responsibility of persons reading this publication to inform themselves of, and to follow these rules. Should any such person or company nonetheless accept offers from Tundra, of whatever kind they may be, it may be disregarded. No part of this publication should be construed as a solicitation or recommendation to conduct or make use of any type of investment or to enter into any other transactions. The opinions expressed in this publication reflect the present views of the participants and may thus be subject to change. The information in this publication does not take into account the specific investment goal, financial situation or needs of any specific recipient. The information should not be regarded as a personal recommendation or investment advice. The client should always seek adequate professional advice before taking any investment decision and each such investment decision is taken independently by the client and at the client's own risk. Tundra accepts no liability whatsoever for any direct or consequential loss of any kind arising from the use of this publication. Tundra's employees may hold, indirect or indirect investments mentioned in this publication.

The state of the origin of the Fund is Sweden. This document may only be distributed in or from Swizerland to qualified investors within the meaning of Art. 10 Para. 3,3bis and 3ter CISA. The representative in Switzerland is ACOLIN Fund Service AG, Stadelhoferstrasse 18, CH-8001 Zurich, whilst the Paying Agent is Bank Vontobel Ltd, Gotthardstrasse 43, CH-8022 Zurich. The Basic documents of the fund as well as the annual report may be obtained free of charge at the registered office of the Swiss Representative

#### Risks

Investments in financial instruments are associated with risk and an investment may both increase and decrease in value or even become worthless. Historical returns are no guarantee of future returns. International investments, particularly those on new markets in developing and growth countries (such as Eastern Europe (including Russia), Asia, Latin America and Africa), are normally associated with a higher level of risk than investments in Swedish or other developed markets' securities. These risks include both political and economic uncertainty in other countries as well as currency fluctuations. These risks are particularly high on new markets since these countries may have relatively unstable governments and immature markets and economies.